TECHNICAL INFORMATION WECHO.





SUBJECT: Assembling ignition coil on ECHO CS-590, CS-600, CS-600S, CS-605, CS-610, CS-620SX, CS-621SX, shindaiwa 598, 600sx and 601sx

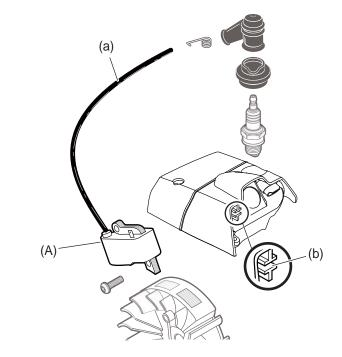
Number: Y2020-679 Issued: Jan. 31, 2020

Guide for assembling ignition coil to prevent high-tension lead from wear.

CS-590 **CS-600 CS-600S** CS-605 **CS-610 CS-620SX** CS-621SX 598 600sx

601sx

All units




Ignition coil (A) parts number is either of follows;

A411-000450 P100-008870 P021-038360 P021-044000

Assembling ignition coil

Pass high-tension lead (a) on ignition coil through rib (b) on cylinder cover as Fig.1.



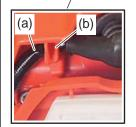




Fig.1

NOTE: When assembling ignition coil, refer to Fig.1.

If not assembling ignition coil as Fig.1, there is a risk of wear the high-tension lead (a) of ignition coil beacause of vibration.